

Format: final format or scaled ratio 1:1, 96-150 dpi Resolution:

ratio 1:10, 300 dpi

Bleed: no Crop marks: no

Overprint: deactivated

Fonts: embedded or converted to paths alpha channels, clipping paths, masks Do not use:

Data format: from PDF/X-3.

File upload: Printing data can be uploaded in the online shop.

Color: Foil is pre-coloured and will be cut according to your file. No printing.

Hinweise: Print and production tolerance is 0,25 %.

Depending on file format and print material colour deviations may occur during printing.

Notes

Only vector files are to be used for foil plotting!

Pixel files, e.g. photos or gradients, are cannot be used. Please create your data for the motif as vector graphics, otherwise the plotter will not recognise them and will not be able to cut them.

Line weight for motifs, fonts:

min. 1.5 mm.

Font height:

min. 10 mm (with serifs) and 8 mm (without serifs).

No outlines:

Please create only shapes, outlines cannot be plotted.



Design options in two variants.

Note: There is no printing. The pre-coloured foil will be cut to size according to your file.

1- Positive plot

Shape/letters remain.

2- Negative plot

Shape/letter is removed, area remains








Glass decoration film - up to 110 cm (short side) Example sketch

Rectangular sticker

up to 110 cm (of the short side) produced in one piece





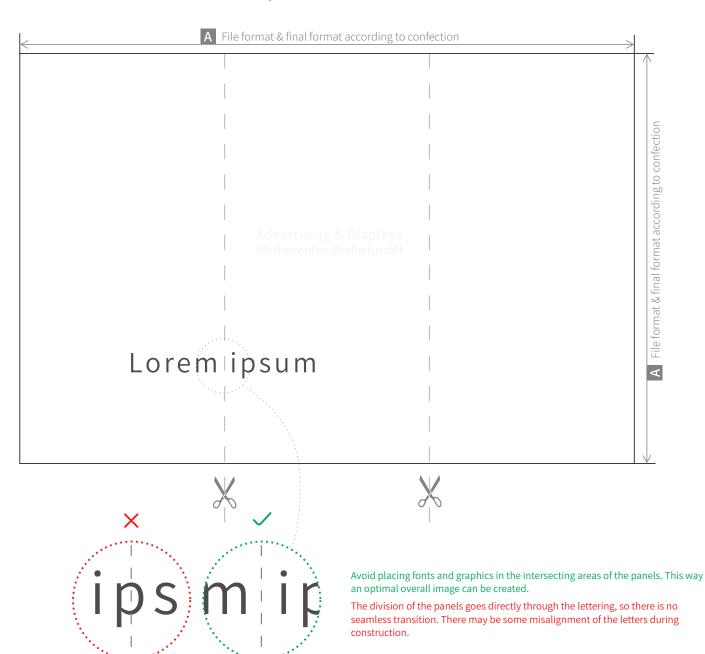
Glass decoration film - over 110 cm (short side)

Example sketch

The division is made into equal parts (as far as possible). **We** produce the parts with **5 mm overlap** for easier application. The division will be made **vertically**. Please consider when ordering and creating files. If custom division is required, please order the segments individually and create print data accordingly. If desired, include 5 mm overlap all around.

Rectangular sticker

over 110 cm (of the short side) produced with division





Glass decoration film - with Contour Cut

Example sketch

Cut contour (cutting line)

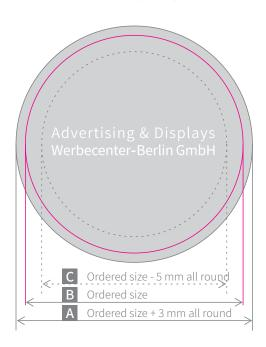
The cut outline must be created as a **closed vector path** (do not overlay multiple paths). Please select **100% magenta spot color** and name it **"Cut"** (please do not use any other spot colors in a file).

Additional costs

Depending on the complexity and number, additional costs will be charged. These will be communicated to you before the production starts or can be requested in advance.

- ! Please create file in 1:1 ratio.
- A = File format
- B = Final format after confection = Cut Outline
- C = Safe area for logo and text 5mm

Print file



Result





For **video tutorial** please click the button